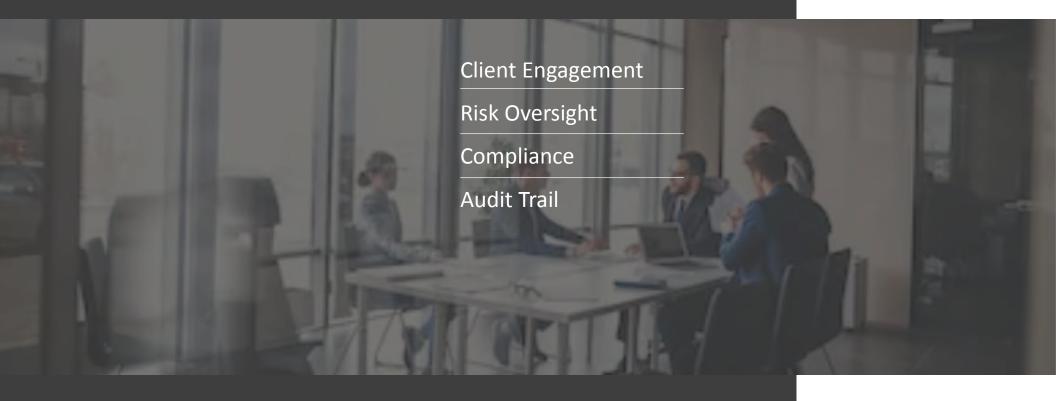
## ATA RiskStation<sup>™</sup> Enterprise Offering to Broker Dealers



PRESENTED BY:
Aladin Abughazaleh
CEO



## Why We are Unique



ATA RiskStation<sup>™</sup> is a cloudbased <u>risk analytics</u>, <u>client</u> <u>engagement</u> and <u>compliance</u> platform

- We harvest fresh client holdings and balance data and process it <u>daily</u> because client portfolios and the market environment are <u>not</u> static
- We don't believe in abstracting client risk questions into single number since that requires too many <u>concurrent leaps of faith</u> by the firm, advisor and client. Non-technical whitepaper here.
- Our unique operating model computes and <u>saves</u> exhaustive post-processing granular client data at multiple levels: <u>client</u>, <u>account</u>, <u>position</u>, <u>scenario</u> (and every associated parameter)
- Our comprehensive and cumulative store of client data:
  - Supports intuitive daily risk analytics that facilitate client engagement by advisors
  - Provides the ability to drill down to risk drivers at the account and instrument levels
  - Supports a time-series view to monitor how each client's risk profile <u>changes over</u> time
  - Supports running the overall business and complying with new regulations through our *Enterprise Compliance Dashboard*
  - Creates a deep and complete <u>daily</u> audit trail on each client's risk profile and helps the firm document <u>both</u> advisor engagement with clients <u>and</u> the firm's oversight of all activity

#### What We Do



# ATA RiskStation<sup>™</sup> Platform Supports:

- Client Engagement
- Advisor Retention/ Recruitment
- Risk Oversight
- Compliance / Audit Trail
- Expanding Wallet Share
- Expanding Market Share



## **Industry Trends and Disruptions**



Rising client and advisor expectations for technology and service scope Potentially over-extended Bull Market and increasing volatility Client loyalty challenge in massive intergenerational wealth transfer Falling barriers to top advisors spinning out to form independent practices Severe margin compression as advisor payout rates rise to support retention Rapidly evolving regulatory landscape with rising compliance and operating costs

New SEC Reg BI Rules with a tight compliance deadline – most current firms' data models and processes are not configured to demonstrate the required oversight and audit trail

THE FUTURE DOES <u>NOT</u> LIE IN ZERO MANAGEMENT, ZERO TRANSACTION FEES AND HISTORICALLY COMPRESSED NET INTEREST MARGINS — BROKER DEALERS NEED TO REMAIN RELEVANT BY <u>MONETIZING TECHNOLOGY</u> THAT DELIVERS CLEAR VALUE AND DRIVES BETTER OUTCOMES FOR BOTH ADVISORS AND CLIENTS

ATA RISKSTATION™

CAN HELP BROKER

DEALERS DIRECTLY

CONFRONT THESE

CHALLENGES!

## Key Benefits to Broker Dealers



- Client engagement to help them <u>stay on plan</u> and calmer during periods of market stress
- Expanding <u>wallet share</u> with existing clients for a more complete risk picture in a highly extended bull market
- Expanding market share by winning new clients from competitors
- Support for <u>advisor retention/recruitment</u> by providing market-leading risk technology to help them become more effective and grow their practices
- New <u>Enterprise Compliance Dashboard</u> allows advisors, management and compliance to more effectively monitor that every client is within agreed risk tolerance
- Facilitate compliance with new SEC Best Interest rules

## SEC Reg BI Compliance



#### **CARE OBLIGATION**

- Firm must have reasonable basis to believe recommendation in client's best interest
  - Existing positions daily processing and monitoring
  - New trades "What If"
- Supporting documentation and audit trail for reasonable belief
- Compliance deadline June 2020
- Most firms do not have the processes, data models and audit trail to document both daily monitoring and advisor engagement



## Contact Us

#### ATA RISKSTATION, LLC

10000 N Central Expwy, Ste 400 Dallas, Texas 75231 USA Tel: +1 (214) 523-9574 Fax: +1 (214) 889-5388

https://atariskstation.com/


#### **SALES**

sales@atariskstation.com

#### **SUPPORT**

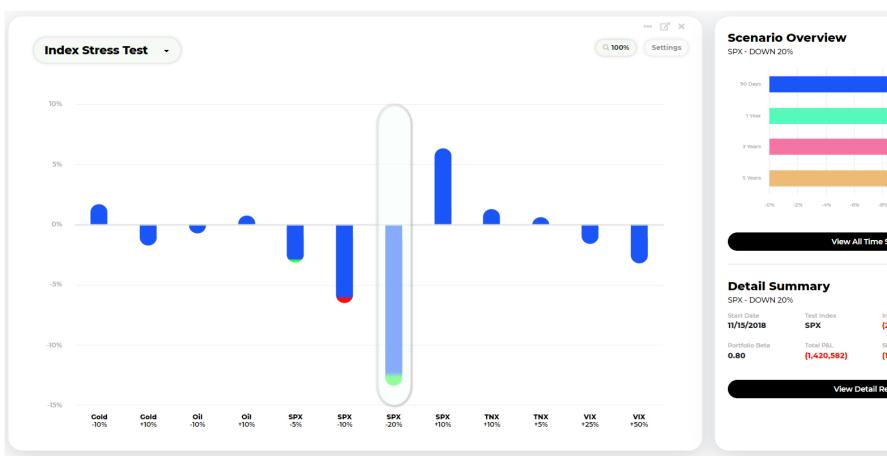
support@atariskstation.com

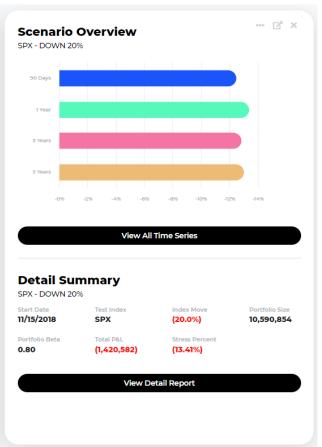
# Appendix – Supplementary Information



## Size The Shock For the Client



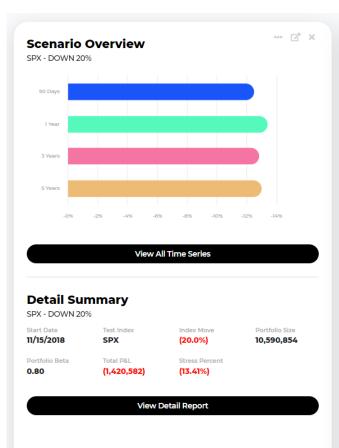


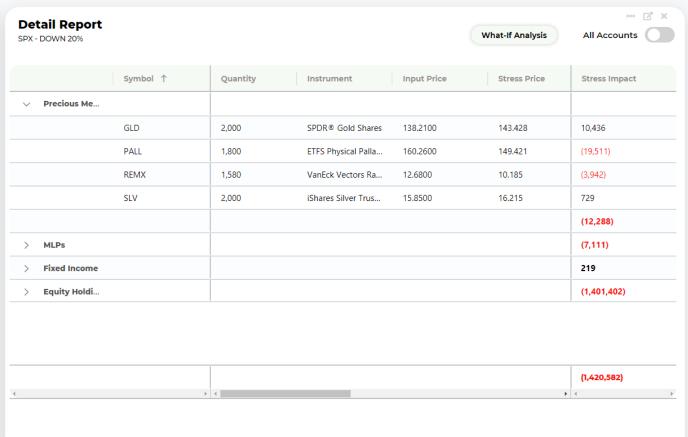


## Attribute the Risk for the Client

(to accounts or holdings)

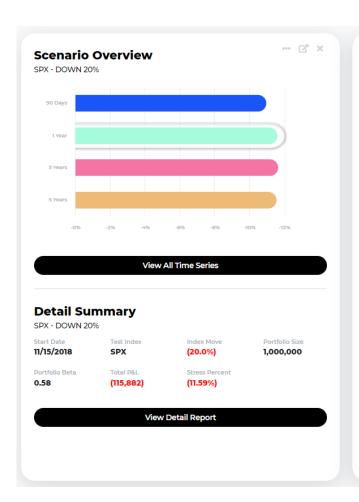


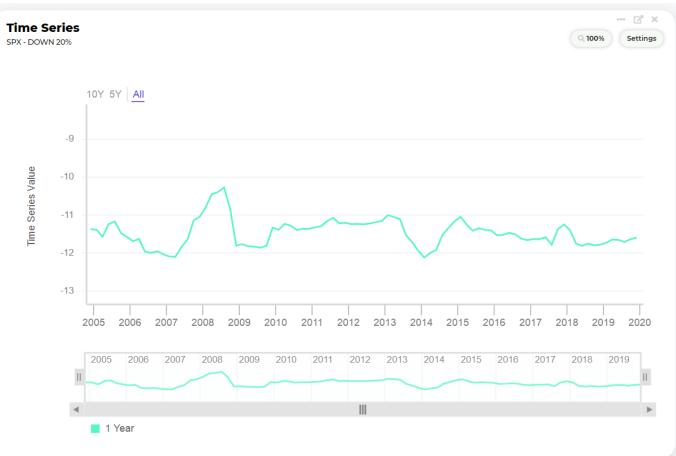












### Capture Risk Tolerance During Client Meetings



Maximum Risk Tolerance Setup SPX - DOWN 20% 20 Maximum Risk Tolerance 20 20 100 Test Alert: Spoke with Mr. and Mrs. Williams in Comments annual planning meeting on 11/19/2018 and advisor.jones@abcfinancial.com Email Address aladin@atariskstation.com,aladinprivate@yahoo.co Email CC List m The alert will be copied to all emails listed here. Enable Disable Status Analysis Across All Look-back Periods Best : -9.05% (12/24/2018) - 1 Year Look-back Worst: -15.27% (05/03/2019) - 90 Days Look-back Acceptable Risk Buffer (ARB): 5% Changes become effective on the next processing day. Update Cance

## Show Client Risk "What if" Before Making Trade



Add Instrument			X	Add Execute What-If Analysis All Accounts		
Account	Equity Holdings	•		strument	Input Price	Action
Symbol						^
				DR® Gold Shares	138.21	<b>=</b>
Quantity				FS Physical Palladium	160.26	
		Add Cancel		nEck Vectors Rare Eart	12.68	<b>=</b>
				nares Silver Trust (SLV)	15.85	•
∨ Equi	ty Hol	(FD			2005	_
	ADBE	457		ADOBE SYSTEMS INC	297.5	
5ize 354	ADM	53		ARCHER DANIELS MIDL	42.87	
	AFMFX	450		AMERICAN FD AMERICA	43.77	
	AIMC	450		ALTRA INDUSTRIAL MO	33.58	
	ALEX	450		ALEXANDER & BALDWI	22,18	•
<u> </u>					ing Holdings	

# Roll Up All Data Into Enterprise Compliance Dashboard



